

Technical data sheet

Damper actuator for adjusting dampers in technical building installations

- Air damper size up to approx. 0.4 m²
- Nominal torque 2 Nm
- Nominal voltage AC/DC 24 V
- Control Open-close, 3-point



Technical data

Electrical data	Nominal voltage	AC/DC 24 V
Electrical data	Nominal voltage frequency	50/60 Hz
	Nominal voltage range	AC 19.228.8 V / DC 19.228.8 V
	Power consumption in operation	0.5 W
	Power consumption in rest position	0.2 W
	Power consumption for wire sizing	1 VA
	Connection supply / control	Cable 1 m, 3 x 0.75 mm ²
	Parallel operation	Yes (note the performance data)
Functional data	Torque motor	Min. 2 Nm
	Direction of motion motor	ccw rotation
	Manual override	with magnet
	Angle of rotation	0287.5°,
	Angle of rotation note	Without limitation: endless
		With one end stop clip Z-ESCM: 315°
	Running time motor	75 s / 90°
	Sound power level motor	35 dB(A)
	Spindle driver	Universal spindle clamp 612.7 mm
	Position indication	Mechanically, pluggable (with integrated
		magnet for gear disengagement)
Safety	Protection class IEC/EN	III Safety Extra-Low Voltage (SELV)
	Protection class UL	UL Class 2 Supply
	Degree of protection IEC/EN	IP54
	Degree of protection NEMA/UL	NEMA 2, UL Enclosure Type 2
	EMC	CE according to 2014/30/EU
	Certification IEC/EN	IEC/EN 60730-1 and IEC/EN 60730-2-14
	Certification UL	cULus according to UL 60730-1A, UL 60730-2-
		14 and CAN/CSA E60730-1:02
	Mode of operation	Туре 1
	Rated impulse voltage supply / control	0.8 kV
	Control pollution degree	3
	Ambient temperature	-3050°C
	Non-operating temperature	-4080°C
	Ambient humidity	95% r.h., non-condensing
	Maintenance	Maintenance-free
Weight	Weight	0.28 kg

Safety notes



- The device must not be used outside the specified field of application, especially not in aircraft or in any other airborne means of transport.
- Outdoor application: only possible in case that no (sea)water, snow, ice, insolation
 or aggressive gases interfere directly with the actuator and that is ensured that the
 ambient conditions remain at any time within the thresholds according to the data
 sheet.
- Only authorised specialists may carry out installation. All applicable legal or institutional installation regulations must be complied during installation.
- The device may only be opened at the manufacturer's site. It does not contain any parts that can be replaced or repaired by the user.
- Cables must not be removed from the device.



Safety notes		
	 To calculate the torque required, the specification manufacturers concerning the cross-section, the ventilation conditions must be observed. The device contains electrical and electronic configuration of as household refuse. All locally valid regulation observed. 	e design, the installation site and the mponents and must not be disposed
Product features		
Simple direct mounting	The actuator is mounted directly on the damper spindle (\varnothing 612.7 mm) with an universal spindle clamp and then secured with the anti-rotation device supplied, to prevent it from rotating.	
Manual override	Manual override with magnet possible (the gear is disengaged as long as the magnet adheres to the magnet symbol). The magnet for gear disengagement is integrated in the position indication.	
Adjustable angle of rotation	Adjustable angle of rotation Adjustable angle of rotation with mechanical end stops.	
High functional reliability	The actuator is overload protected, requires no limit switches and automatically stops when the end stop is reached.	
Accessories		
	Description	Туре
Mechanical accessories	Anti-rotation clip for CM	7-ABCM

	Description	Type
Mechanical accessories	Anti-rotation clip for CM.	Z-ARCM
	Magnet disengagement	Z-MA
	Position indicator CM	Z-PICM
	End stop clips CM / CQ	Z-ESCM
	Shaft extension 170 mm, for damper spindles Ø 620 mm	AV6-20

Electrical installation

Notes	 Connection via safety isolating transformer. Parallel connection of other actuators possible. Observe the performance data.
-------	--

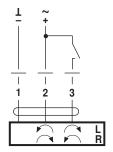
Wiring diagrams

AC/DC 24 V, open-close

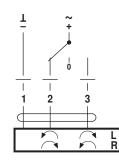
Cable colours:

1 = black 2 = red

3 = white



AC/DC 24 V, 3-point



Cable colours:

- 1 = black2 = red
- 3 = white

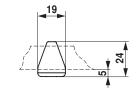


Dimensions [mm]

Spindle length

Dimensional drawings





Clamping range

612.7	6 / 8 / 10	612.7

